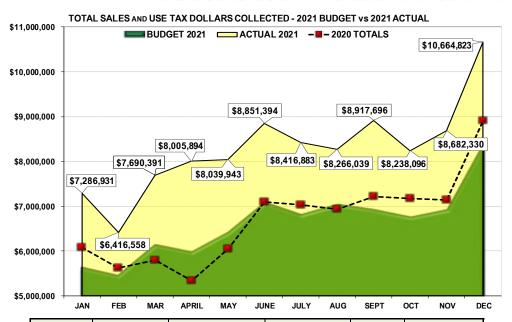
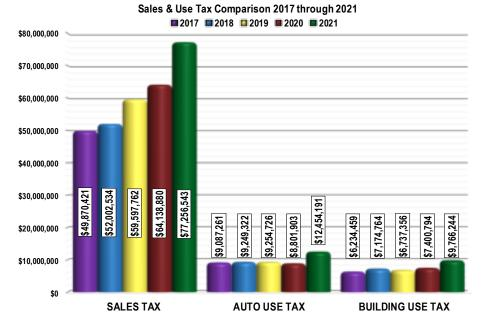
## **DOUGLAS COUNTY SALES AND USE TAX COLLECTION STATUS – December 2021**

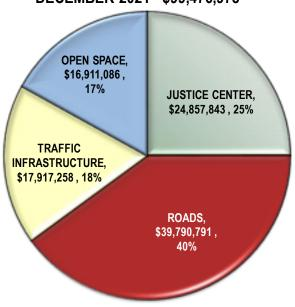


Тах Туре	2021 Budget	2021 Actual	2020 Actual	'21 vs '20 YTD %	'21 vs '20 YTD \$ (+/-)
Sales Tax	\$ 64,890,000	\$ 77,256,543	\$ 64,138,880	20.5% *	\$ 13,117,663
Auto Use	8,385,000	\$ 12,454,191	\$ 8,801,903	41.5%	\$ 3,652,288
<b>Building Use</b>	6,297,000	\$ 9,766,244	\$ 7,400,794	32.0%	\$ 2,365,450
TOTAL	\$ 79,572,000	\$ 99,476,978	\$ 80,341,577	23.8%	\$ 19,135,401

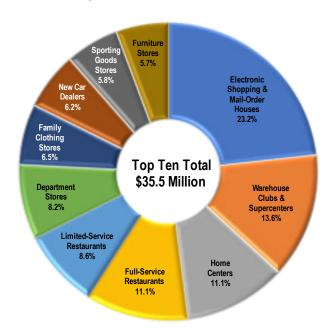
<sup>\*</sup> Sales Tax increase is partially due to collections for prior periods, totaling \$537,982. True current Year-to-Date Sales Tax is \$76,718,561. '21 Budget vs '21 Actual is a 18.2% increase overall.



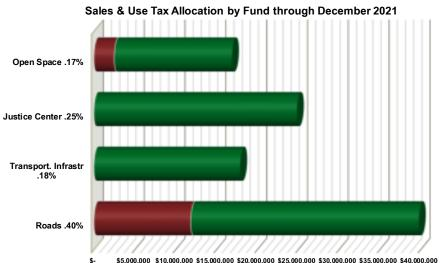
## SALES AND USE TAX SUMMARY BY PURPOSE YEAR-TO-DATE DECEMBER 2021 - \$99,476,978



Top 10 North American Industry Codecumulative Percentage of Sales Tax Revenue Earned through December 2021 Total Sales Tax Collected \$77,256,543



## **DOUGLAS COUNTY SALES AND USE TAX COLLECTION STATUS – December 2021 (continued)**



■ Municipal Sharebacks ■ Net DC Funds										
Through December 2021		otal S&U Tax Collected	Municipal Sharebacks	Net DC Funds		% of Municipal Sharebacks				
Roads .40%	\$	39,790,791	\$ 11,860,308	\$	27,930,483	29.8%				
Transport. Infrastr .18%	\$	17,917,258	\$ -	\$	17,917,258	0.0%				
Justice Center .25%	\$	24,857,843	\$ -	\$	24,857,843	0.0%				
Open Space .17%	\$	16,911,086	\$ 2,494,963	\$	14,416,123	14.8%				
YTD TOTAL	Ś	99.476.978	\$ 14.355.271	Ś	85.121.707					

Alignment to Board of County Commissioners Core Priorities through December 2021 - \$99,476,978

