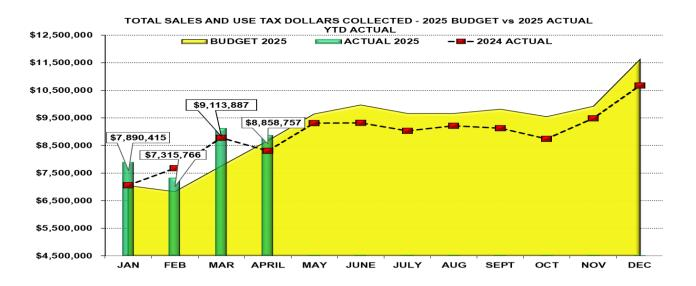
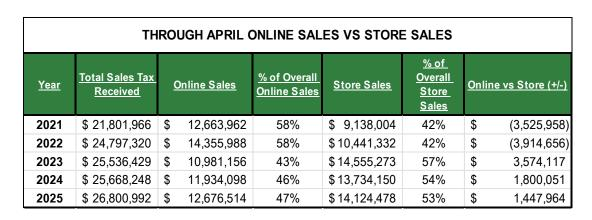
DOUGLAS COUNTY SALES AND USE TAX COLLECTION STATUS – APRIL 2025

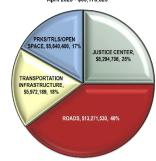


Тах Туре	2025 Budget	2025 Actual	2024 Actual	'25 vs '24 YTD %	'25	5 vs '24 YTD \$ (+/-)
Sales Tax	\$ 23,384,964	\$ 26,800,992	\$ 25,668,248	4.4% *	\$	1,132,744
Auto Use	4,169,580	\$ 4,221,603	4,240,644	-0.4%	\$	(19,041)
Building Use	2,744,162	\$ 2,156,230	2,756,944	-21.8%	\$	(600,714)
TOTAL	\$ 30,298,706	\$ 33,178,825	\$ 32,665,836	1.6%	\$	512,989

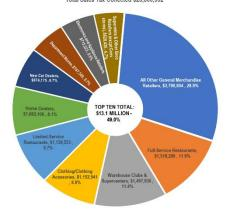
^{*} Sales Tax increase is due to audits for prior periods, totaling \$411,508. True current Year-to-Date Sales Tax is \$26,389,484. '25 Budget vs '25 Actual is a 12.8% increase overall.



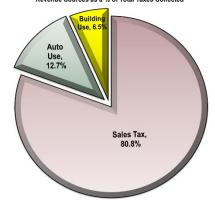
SALES AND USE TAX SUMMARY BY PURPOSE YEAR-TO-DATE April 2025 - \$33,178,825



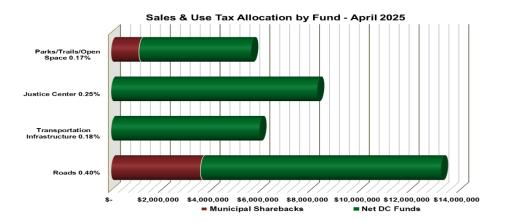
Top Ten North American Industry Code Cumulative % of Sales Tax Revenue Earned April 2025 -



Revenue Sources as a % of Total Taxes Collected



DOUGLAS COUNTY SALES AND USE TAX COLLECTION STATUS – April 2025 (continued)



Through April 2025	Total S&U Tax Collected	Municipal Sharebacks	Net DC Funds	% of Municipal Sharebacks
Roads 0.40%	13,271,530	3,601,469	9,670,061	27.1%
Transportation Infrastructure 0.18%	5,972,189	-	5,972,189	0.0%
Justice Center 0.25%	8,294,706	-	8,294,706	0.0%
Parks/Trails/Open Space 0.17%	5,640,400	1,128,080	4,512,320	20.0%
YTD TOTAL S	33,178,825	\$ 4,729,549	\$ 28,449,276	

Alignment to Board of County Commissioners Core Priorities through April 2025 - \$33,178,825

